

# 335HTS

The 335 HTS joins the cruiser lineup of the Third Generation Galeon models and further improves on the already impressive performance and handling characteristics of the sporty 325 series it was based on. With upgrades to the hull design, layout and general aesthetics it truly warrants consideration as one of the premiere models in the segment.

Take notice of the abundance of windows assuring all passengers panoramic views and brightening the cabins down below – spectacular! Open the sunroof to give everyone on board the sensation of speed, after all this is

Meet this new, stunning cruiser with commendable performance, a variety of clever features and a design to match. Based on one of our all-time best sellers, it manages to improve on it in every single area! a sports-oriented cruiser. The cockpit area will surely be the center of attention and rightfully so. It comes fitted with an outside dinette opposite a wet bar and a large, transformable sundeck facing aft.

Quickly stow away the middle mattress to create convenient access to the large bath platform, which comes standard and make all water-based activities even more fun. The driver will surely appreciate the adjustable seat and great visibility from the helm, as well as the extra port side area for the passenger. With easy bow access, both sunbeds will come useful while at anchor and you can prop up the back rests for even more comfort – smart!

Down below find two cabins, a fully-featured galley and dining space in the saloon. To further aid the guest's comfort, we were able to separate the shower area in the bathroom, so no more wet floors and toiletries! Two double bedrooms will sleep four in comfort with plenty of storage for luggage and supplies. Providing sufficient headroom below deck was a priority and we succeeded by offering standing height ceilings in the most crucial areas. Consistently with other models in the range, the 335 HTS provides an unmatched level of fit and finish as well as a wide range of available materials and interior designs to choose from.





# 335HTS

A new addition to the Galeon cruiser lineup offers great handling and sport-like performance in any conditions






Striking design and smooth cruising of the 335 HTS



Notice the large bath platform for water based activities

### 335 HTS - Walnut

Below deck find the saloon with a galley area and a sizable dinette






\_



The dining and rest area down below —







The forward cabin will sleep two with extra space for storage 🦳

335 HTS - Oak The saloon down below is bright and spacious for a yacht in this segment A

HURDER REAL



The galley area will hold plenty of supplies



The forward cabin will sleep two



A closed-off shower will help to keep the bathroom dry and tidy



The guest cabin has a large double bed and holds extra storage 🛛 —



- Precise handling and great visibility from the helm



Extra passenger space up front



Plenty of space for fun and relaxation on board of the 335 HTS



- Use the extra mattress to create a large sundeck facing the aft

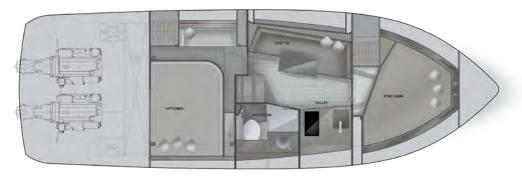
## 335 HTS

### ACHIEVEMENT IN COMPOSITION

#### LAYOUTS







#### TECHNICAL SPECIFICATION

Length of the hull	[m]	9.98
Length overall	[m]	10,20 / 10,90*
Beam of the hull	[m]	3.30
Beam overall	[m]	3.35
Draft max 1	[m]	0.86
Bridge clearance <sub>2</sub>	[m]	3.40
Height to transport	[m]	3.62
Fuel tank capacity	[dm3]	630 or 750**
Water tank capacity	[dm3]	215
Grey water tank	[dm3]	75 (or 0)
Black water tank	[dm3]	60 (or 140)
Mass of Light Craft Condition <sub>3</sub>	[kg]	5892
Maximum Load	[kg]	1800
Min. engine (-s) power	[kW/hp]	2 x 169 / 230
Max. engine (-s) power	[kW/hp]	2 x 261 / 350
Crew limit		8
Category		В

, - without propellers
2 - Max. height from water line at draft min.
3 - minimum mass with base engines
\* - with extended stern platform
\*\* - with extended tank



TEAM FOR DESIGN





